

### MHQ1005P72NJTD25









Applications	Automotive Grade
Feature	Multilayer  Non-Mag Core Non-Magnetic Core (Dielectric Ceramic)  Super High Q  AEC-Q200  AEC-Q200
Series   Type	MHQ-P
Status	Production
Brand	TDK



Size		
Length(L)	1.00mm ±0.05mm	
Width(W)	0.60mm ±0.05mm	
Thickness(T)	0.50mm ±0.10mm	
Recommended Land Pattern (A)	0.35mm Nom.	
Recommended Land Pattern (B)	0.50mm Nom.	
Recommended Land Pattern (C)	0.65mm Nom.	

Electrical Characteristics		
Inductance	72nH ±5% at 100MHz	
Rated Current	160mA	
DC Resistance [Typ.]	1.62Ω	
DC Resistance [Max.]	2.2Ω	
Self Resonant Frequency [Min.]	1.1GHz	
Self Resonant Frequency [Typ.]	1.5GHz	
Q [Min.]	22 at 250MHz	
O [Typ.]		

Other			
Operating Temp. Range (Including Self-Temp. Rise)	-55 to 125°C		
Soldering Method	Reflow		
AEC-Q200	Yes		
Packing	Punched (Paper)Taping [180mm Reel]		
Package Quantity	10000pcs		
Weight	0.001g		

<sup>!</sup> Images are for reference only and show exemplary products. ! This PDF document was created based on the data listed on the TDK Corporation website.

<sup>!</sup> All specifications are subject to change without notice.



### MHQ1005P72NJTD25

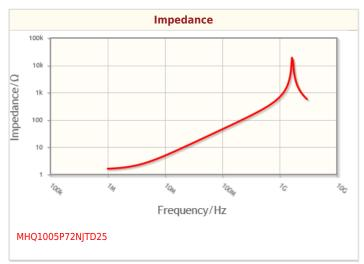


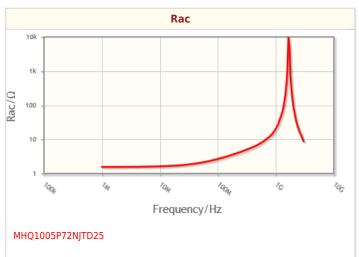


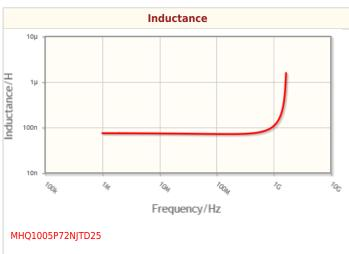


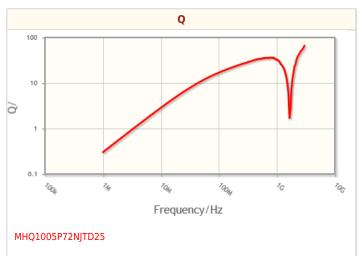


## Characteristic Graphs(This is reference data, and does not guarantee the products characteristics.)









 $<sup>!\ \</sup>mbox{Images}$  are for reference only and show exemplary products.

<sup>!</sup> This PDF document was created based on the data listed on the TDK Corporation website.

<sup>!</sup> All specifications are subject to change without notice.

### MHQ1005P72NJTD25










# **Associated Images**



<sup>!</sup> Images are for reference only and show exemplary products. ! This PDF document was created based on the data listed on the TDK Corporation website.

<sup>!</sup> All specifications are subject to change without notice.